

Alaska Data Analysis - Part 1: Prison Drivers

Presentation to the Alaska Criminal Justice Commission Thursday, June 18, 2015

Summary Takeaways

Total Prison Population

- The prison population grew 27% in the last decade.
- Growth was seen in all inmate categories:
 - o Pretrial population up 81%
 - o Sentenced population up 14%
 - Supervision violator population up 15%
- More than half of Alaska's prison population is in for nonviolent offenses or supervision violations.

Pretrial Inmate Population

- The number of pretrial defendants has increased 81% in the last decade.
- Half of pretrial defendants are detained on nonviolent charges, including misdemeanors.
- Fewer defendants are being admitted pretrial, but those admitted are staying longer.


Sentenced Inmate Population

- The number of sentenced offenders increased 14% in the last decade.
- The most growth was seen in the number of violent and nonviolent felony offenders.
- Felony offenders are staying for longer periods of time, especially alcohol, public order, and sex offenders.

Supervision Violator Population

- The number of supervision violators in prison grew 15% in the last decade.
- More offenders are entering prison both pre- and post-revocation than ten years ago, but staying for shorter periods of time.
- On average, supervision violators are staying in prison 33 days unsentenced and 106 days post-revocation.

This analysis of Alaska Department of Corrections data was conducted for the Alaska Criminal Justice Commission by the public safety performance project of The Pew Charitable Trusts. Please direct questions to Terry Schuster (testcapewtrusts.org) or Rachel Brushett (testcapewtrusts.org).



ALASKA DATA ANALYSIS, PART I

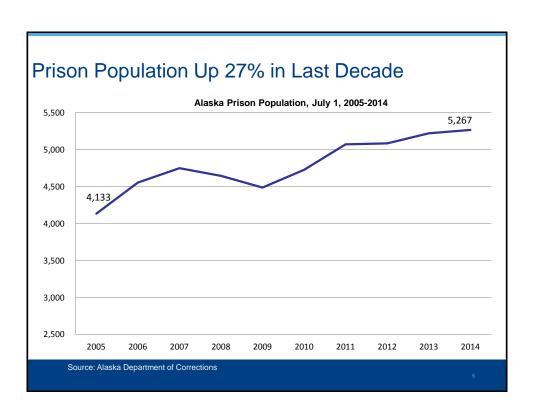
Presentation Outline

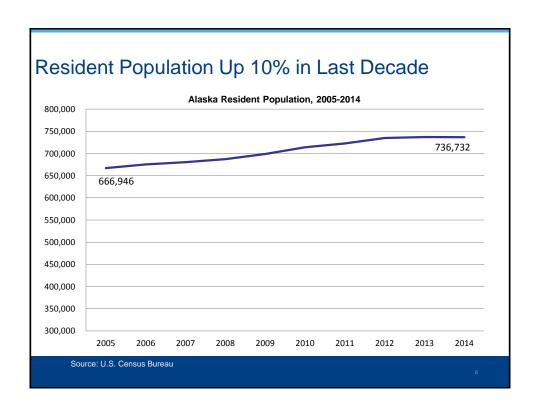
- Crime and incarceration in Alaska
- Who is in Alaska's prisons?
- What's driving Alaska's prison growth?
 - Pretrial defendants up 81% in past decade
 - Sentenced offenders up 14% in past decade
 - Supervision violators up 15% in past decade
- Summary takeaways

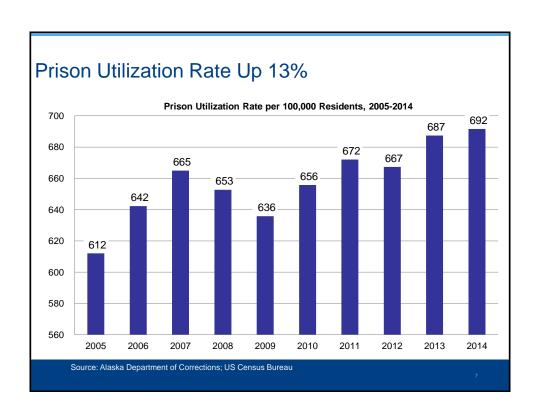
Data Analyzed

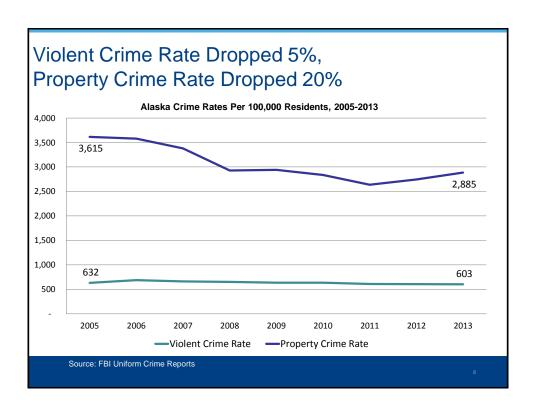
- Alaska Department of Corrections
 - Prison admissions, 2005-2014
 - Prison releases, 2005-2014
 - Snapshots of inmates in prison on July 1, 2005-2014
- National Data
 - Bureau of Justice Statistics, National Prisoner Series
 - Federal Bureau of Investigation, Uniform Crime Reports
 - United States Census Bureau

CRIME AND INCARCERATION IN ALASKA

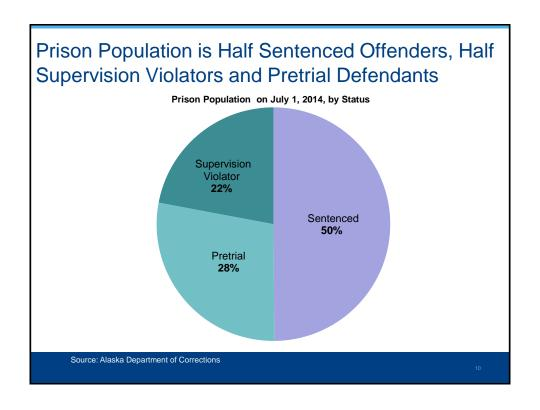


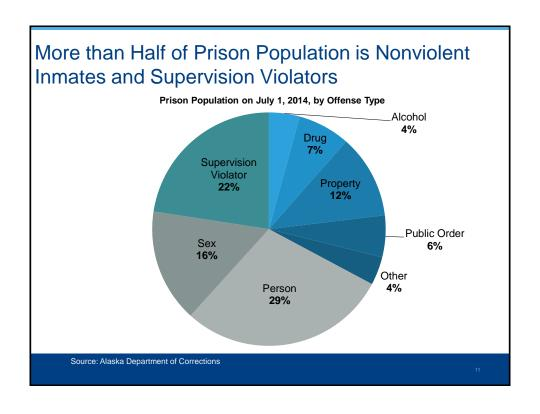


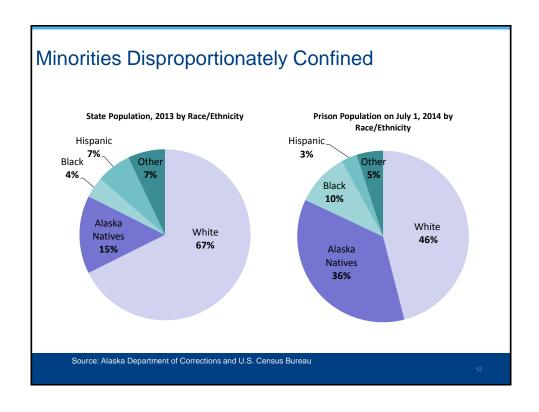


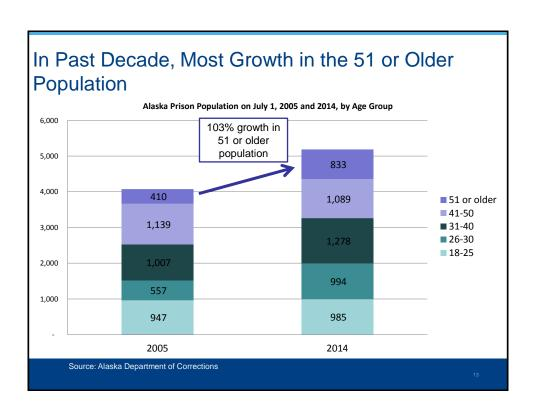


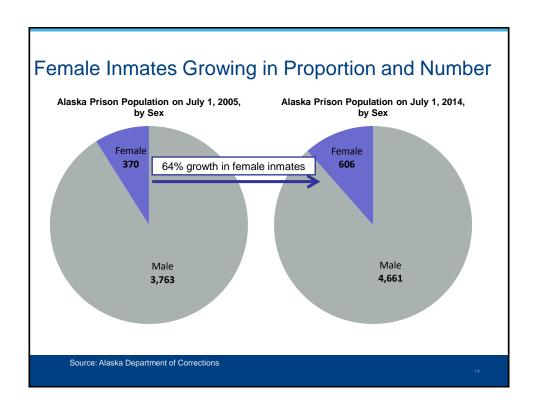
WHO IS IN ALASKA'S PRISONS?



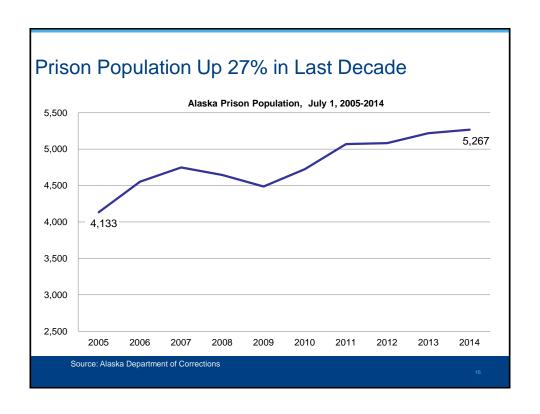


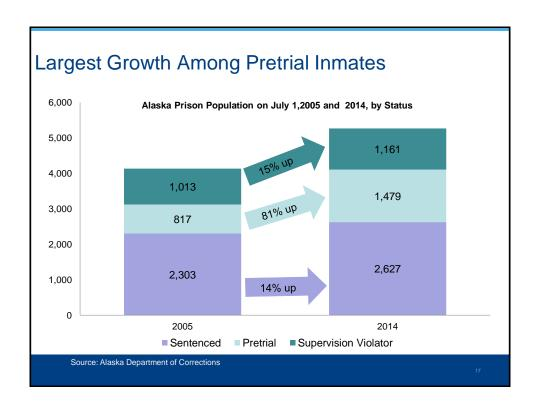


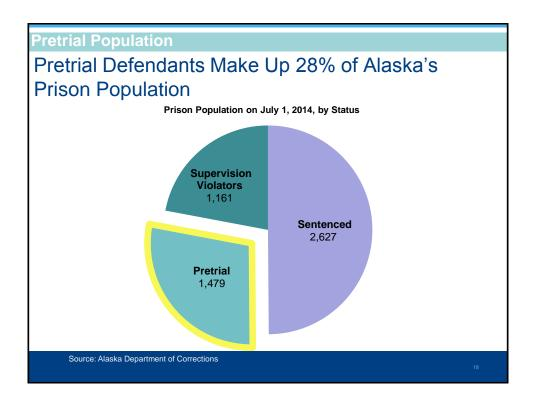


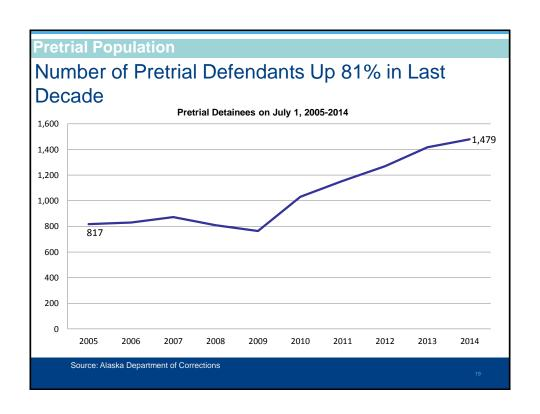


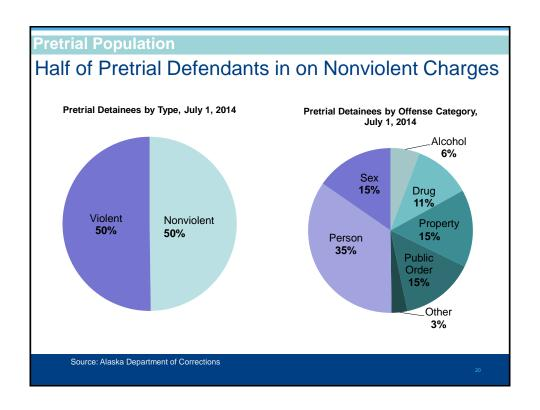
WHAT'S DRIVING ALASKA'S PRISON GROWTH?

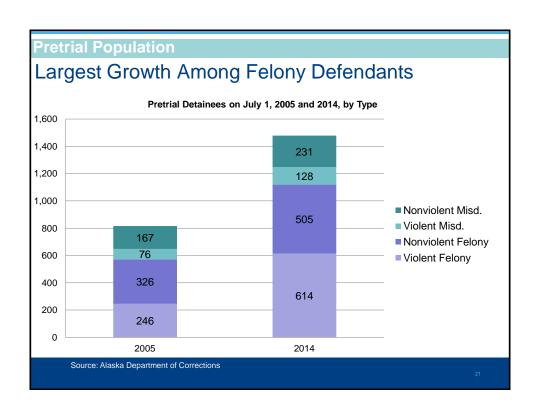


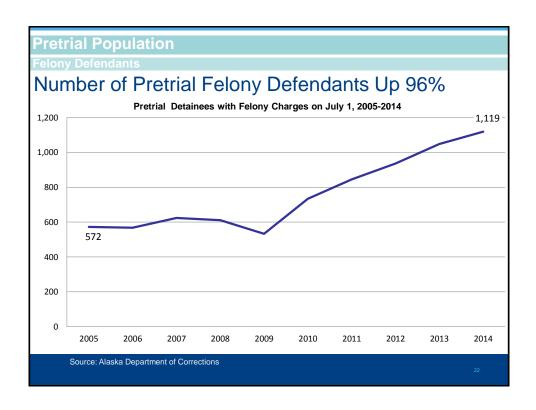


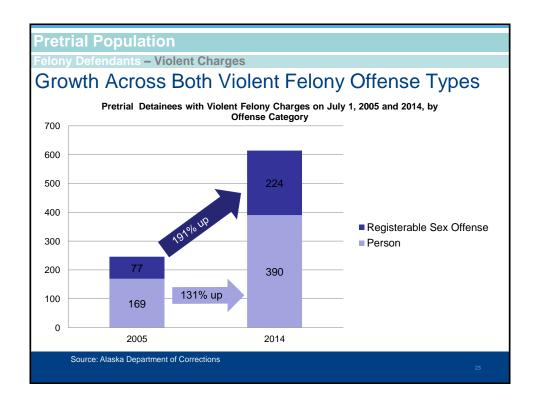


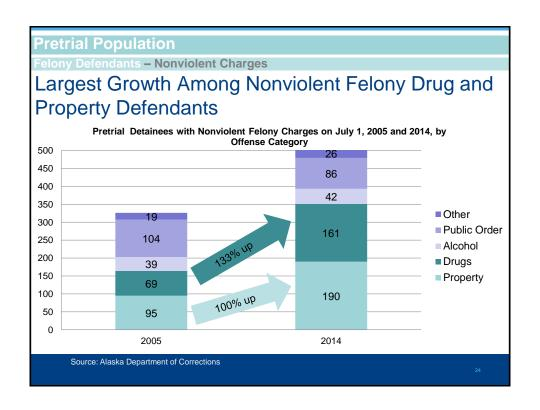


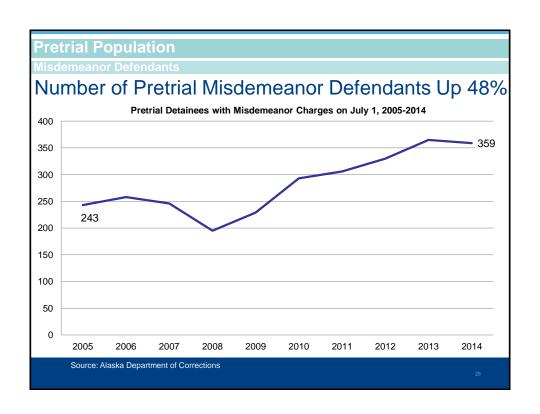


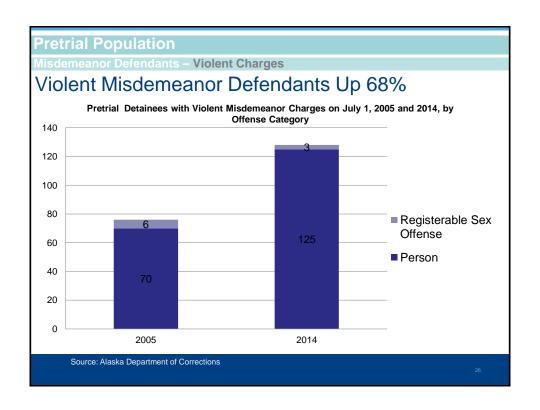


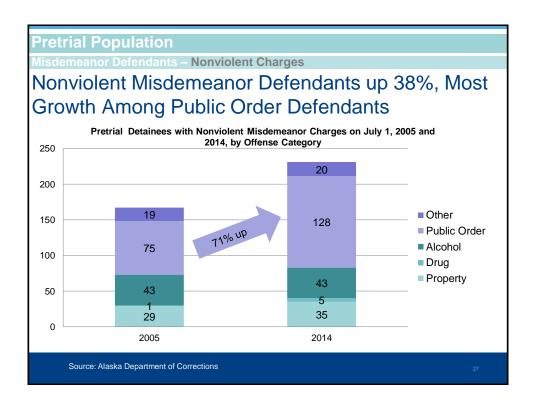


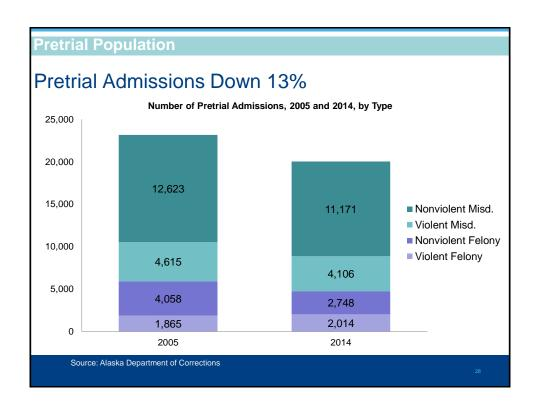


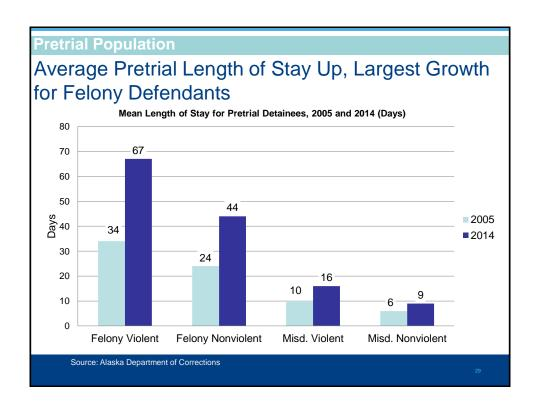








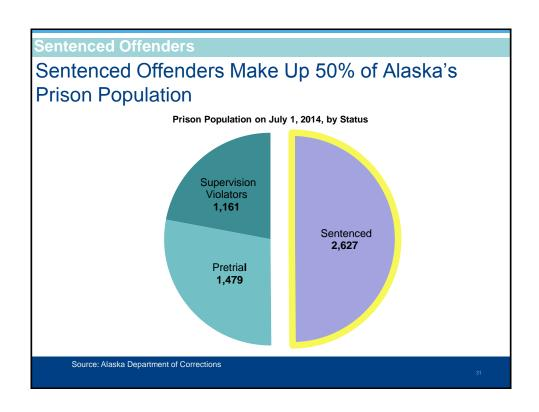


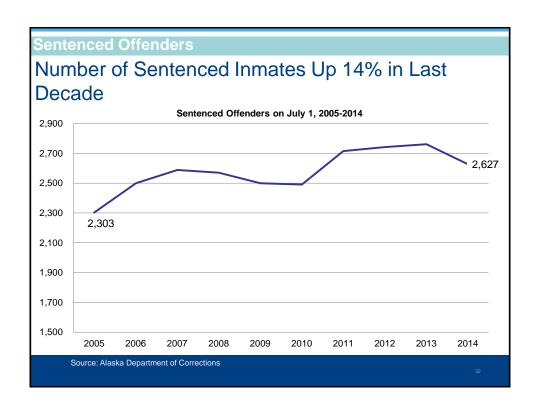


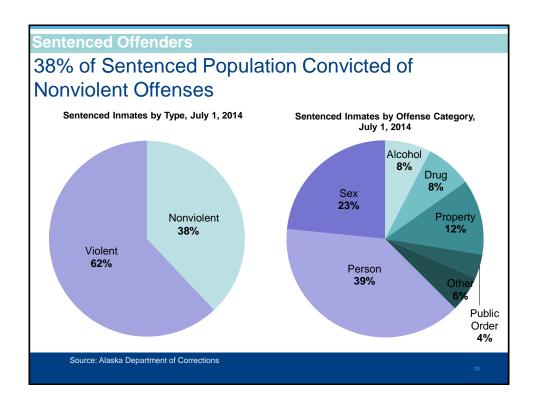
Pretrial Population

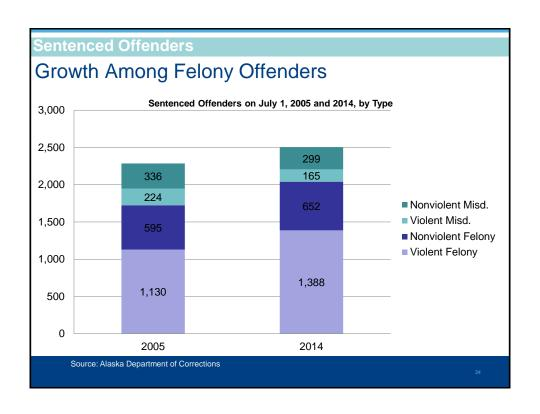
Key Takeaways: Pretrial Inmate Population

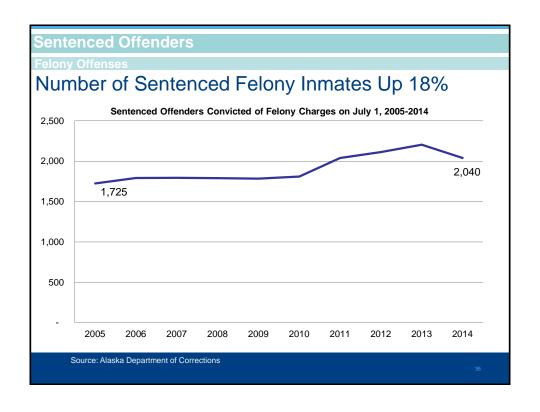
- Pretrial defendants make up 28% of Alaska's prison population
- Number of pretrial defendants has increased 81% in last decade
- Half of pretrial defendants are detained on nonviolent charges, including misdemeanors
- Fewer defendants are being admitted pretrial but those admitted are staying longer

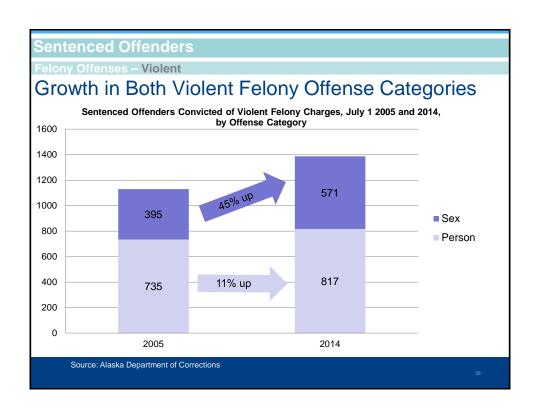


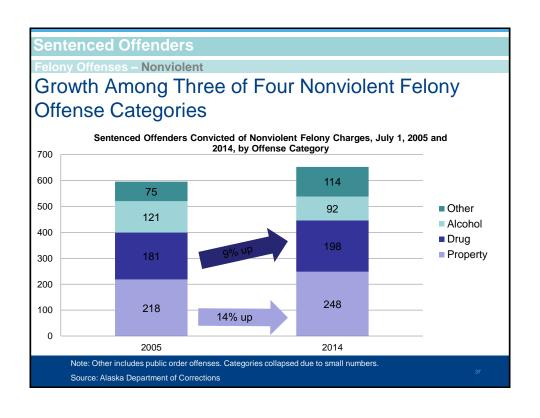


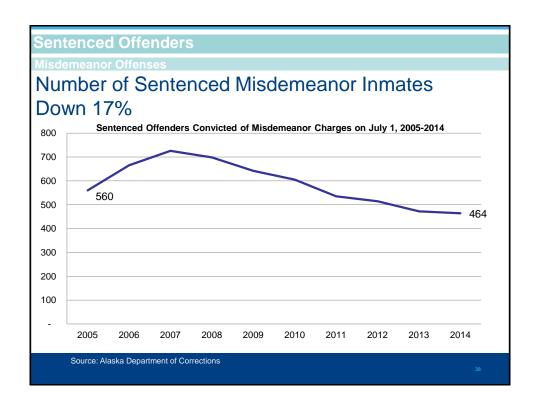


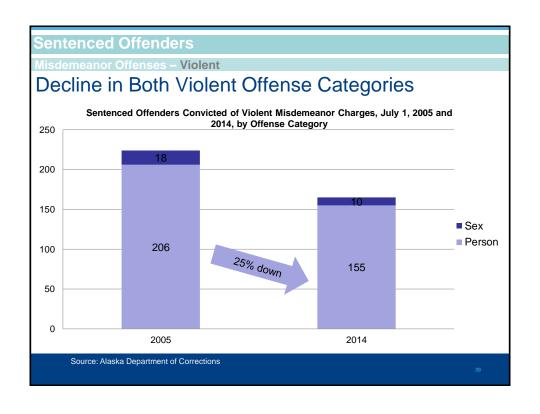


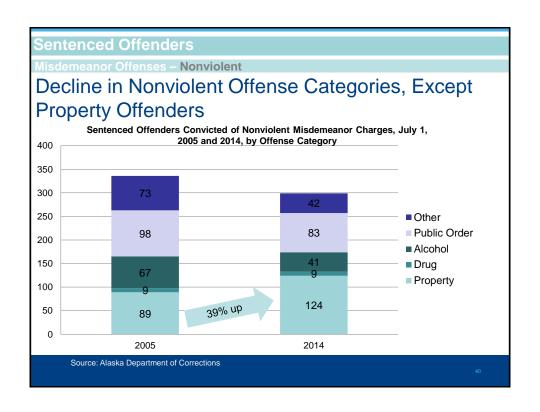


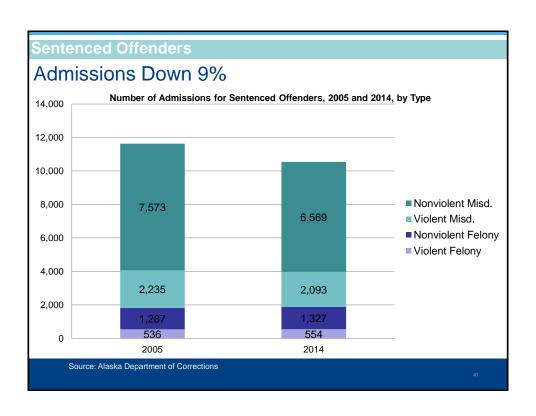


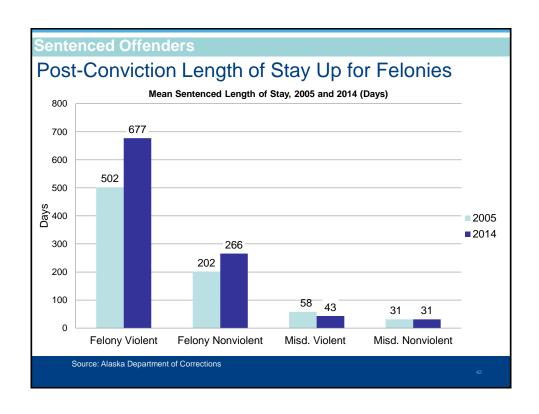


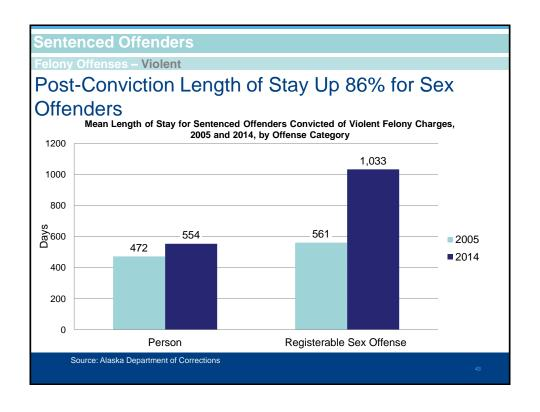


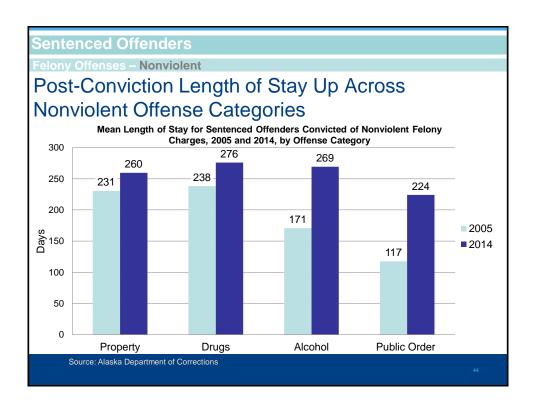








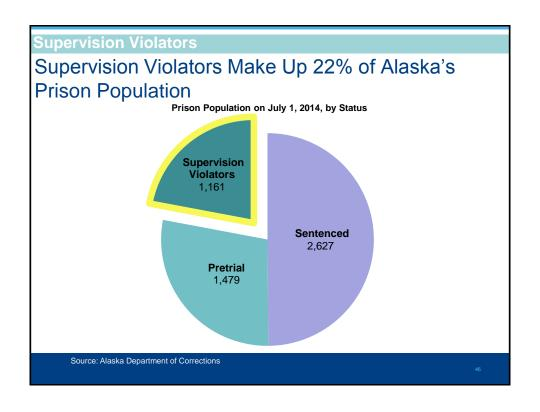


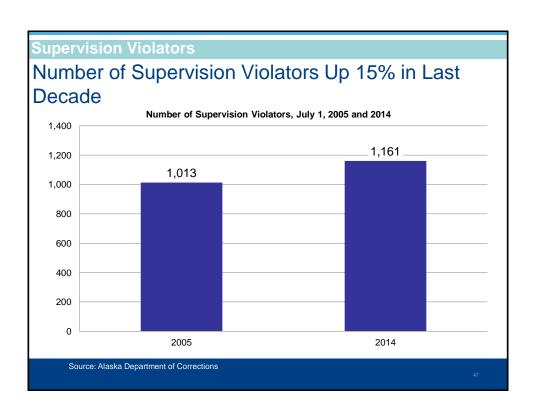


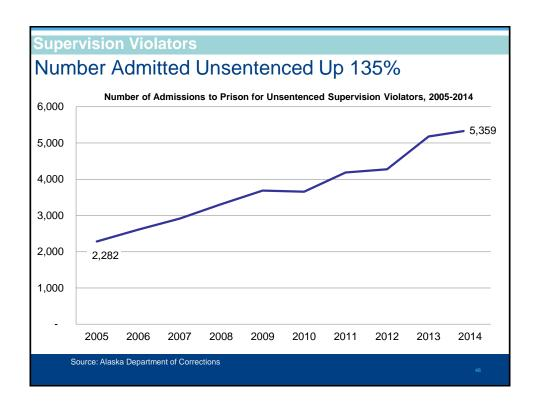
Sentenced Offenders

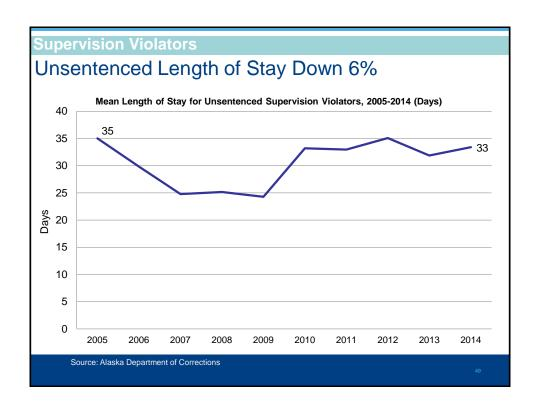
Key Takeaways: Sentenced Inmate Population

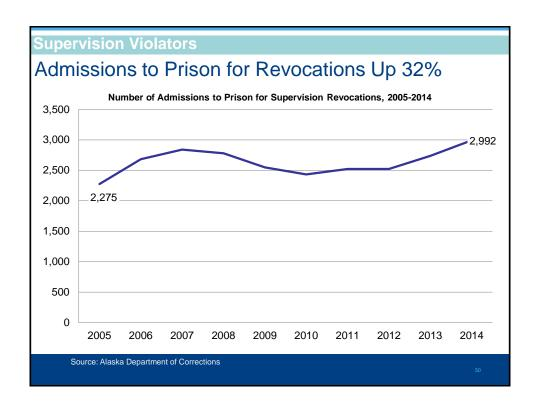
- Sentenced offenders make up 50% of Alaska's prison population
- Number of sentenced offenders increased 14% in last decade
- Growth in number of violent and nonviolent felony offenders
- Felony offenders are staying for longer periods of time, especially alcohol, public order, and sex offenders

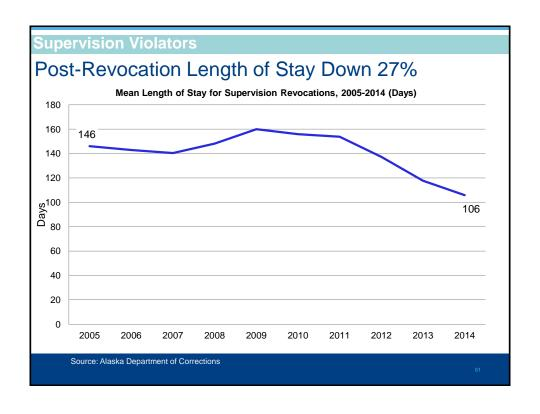












Supervision Violators

Key Takeaways: Supervision Violators

- Number of supervision violators in prison grew 15% in last decade
- More offenders entering prison both pre- and postrevocation than 10 years ago, but staying for shorter periods of time
- On average, supervision violators are staying in prison 33 days unsentenced and 106 days postrevocation

50

SUMMARY TAKEAWAYS

Summary Takeaways

Total Prison Population

- Prison population grew 27% in last decade
- Growth in all inmate categories:
 - Pretrial population up 81%
 - Sentenced population up 14%
 - Supervision violator population up 15%
- More than half of Alaska's prison population in for nonviolent offenses or supervision violations

Summary Takeaways

Pretrial Inmate Population

- Number of pretrial defendants has increased 81% in last decade
- Half of pretrial defendants are detained on nonviolent charges, including misdemeanors
- Fewer defendants are being admitted pretrial but those admitted are staying longer

Summary Takeaways

Sentenced Inmate Population

- Number of sentenced offenders increased 14% in last decade
- Growth in number of violent and nonviolent felony offenders
- Felony offenders are staying for longer periods of time, especially alcohol, public order, and sex offenders

Summary Takeaways

Supervision Violator Population

- Number of supervision violators in prison grew
 15% in last decade
- More offenders entering prison both pre- and post-revocation than 10 years ago, but staying for shorter periods of time
- On average, supervision violators are staying in prison 33 days unsentenced and 106 days postrevocation

7

Questions?

Contact Info

- Terry Schuster
 - Office: 202.540.6437
 - Email: tschuster@pewtrusts.org
- Rachel Brushett
 - Office: 202.540.6915
 - Email: rbrushett@pewtrusts.org
- Public Safety Performance Project
 - www.pewtrusts.org/publicsafety